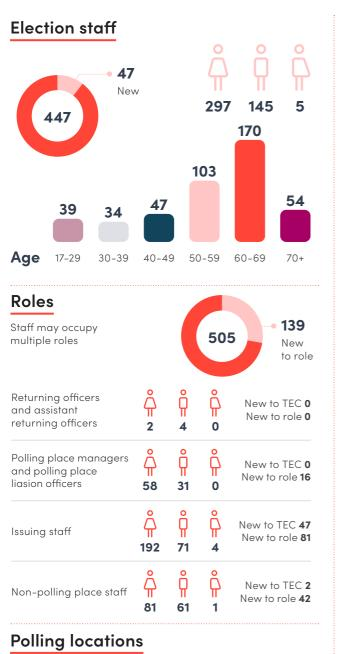
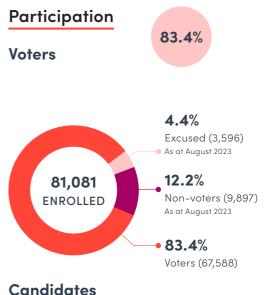
2023 Legislative Council elections snapshot

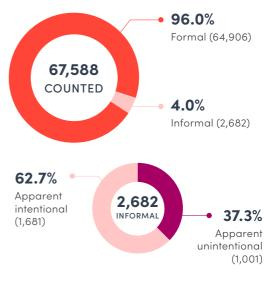
Launceston, Murchison and Rumney







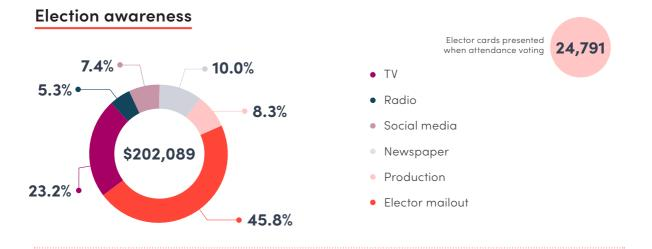
Ballot papers



	Pre-po	ll	21.00%	
Voted early		ate pre-poll		0.13%
31.0	% Postal			7.37%
	Teleph	one voting service		1.76%
	Mobile	9		0.78%
Postal returns (excludes general postal votes)		*	٢	Total
Issued	3,868	110	1	3,979
Returned	3,645	88	0	3,733

Voted in person

	Mobile	Pre-poll	Polling day	
In division	521	14,072	46,303	90.6%
Out of division	4	119	185	



Cost per elector



\$14.51

*Legislative Council & House of Assembly elections held concurrently, actual costs difficult to quantify

Y Tasmanian Electoral Commission October 2023