

Burnie City Council

2022 ELECTION REPORT

Contents

- Local Government Elections in Tasmania
- Report on the 2022 Burnie City Council Elections
- List of Councillors following the 2022 elections
- Councillor results
- Mayor and Deputy Mayor results



Local government elections in Tasmania

This booklet provides election details for the 2022 Burnie City Council election, which was conducted in accordance with the *Local Government Act 1993*.

This booklet also contains details of any casual vacancies or elector polls that were conducted between the 2018 and 2022 council elections.

Statewide election results are published on the TEC website www.tec.tas.gov.au.

2022 Election timetable

Notice of election published
Nominations opened
Electoral rolls closed
Nominations closed
Nominations announced
Ballot material received by electors
Polling period
Close of poll

Saturday 3 September Monday 5 September Thursday 8 September Monday 19 September Tuesday 20 September 3–7 October 3–25 October 2pm Tuesday 25 October

Councillor casual vacancies

Councillor casual vacancies are filled by recount. Only unelected candidates from the relevant election may contest a recount. If there are no unelected candidates able to contest the recount, or the casual vacancy is also for the mayoral position, a by-election is held. A candidate elected at a recount or by-election serves until the next council election.

No casual vacancies are filled within 6 months of the next ordinary election, unless the vacancy results in the council unable to have a quorum.

Elector polls

A council may hold an elector poll on any issue it determines. A council may also be required to hold an elector poll following petitions from electors in accordance with Part 6 of the Act. A council is not bound by the result of an elector poll.

Electoral system

Elections for councillor positions are conducted using a system modelled on the Hare-Clark method of proportional representation used in Tasmanian House of Assembly elections.

Mayoral and deputy mayoral elections use a preferential system similar to that used for Tasmanian Legislative Council and federal House of Representatives elections.

Voting in Tasmanian local government elections is compulsory.

Andrew Hawkey ELECTORAL COMMISSIONER July 2023

Report on the 2022 Burnie City Council elections

Elections were held for the positions of Mayor, Deputy Mayor and 9 Councillors, all for 4 year terms.

15,124 Burnie City electors were enrolled for the 2022 elections, comprising 14,991 (99.12%) from the State House of Assembly roll and 133 (0.88%) from the General Manager's roll. 83.24% of Burnie City Council electors returned their ballot papers in comparison with 84.79% statewide.

Burnie City Councillors

Councillors are listed in order of their election.

Prior to the 2022 election

Mayor KONS, Steven

Deputy Mayor

SIMPSON, Giovanna

Councillors

KONS, Steven BOYD, Alvwyn SIMPSON, Giovanna DORSEY, Ken PEASE, David BULLE, Themba KEYGAN, Amina BRUMBY, Teeny LYNCH, Chris

Following the 2022 election

Mayor BRUMBY, Teeny

Deputy Mayor SIMPSON, Giovanna

Councillors BRUMBY, Teeny KONS, Steven SIMPSON, Giovanna PEASE, David LYNCH, Chris AITKEN, Trent KEYGAN, Amina DORSEY, Ken GRAVE, Justin

The candidates Burnie City Council

enrolment 15,124

Councillor	9 Councillors - 14 candidates
AITKEN, Trent	Hillcrest
BOYD, Alvwyn	Montello
BOYS, Jarrod	Park Grove
BRUMBY, Teeny	Montello
DORSEY, Ken	Burnie
GILMOUR, Ryan	Burnie
GRAVE, Justin	Brooklyn
HENSLEY, Craig	Upper Burnie
KEYGAN, Amina	Parklands
KONS, Steven	Burnie
LYNCH, Chris	Upper Burnie
NEWBURY, Ceilidh	Burnie
PEASE, David	Burnie
SIMPSON, Giovanna	Havenview
Mayor	6 candidates
AITKEN, Trent	Hillcrest
BRUMBY, Teeny	Montello
DORSEY, Ken	Burnie
KEYGAN, Amina	Parklands
KONS, Steven	Burnie
LYNCH, Chris	Upper Burnie
Deputy Mayor	4 candidates
BOYD, Alvwyn	Montello
GRAVE, Justin	Brooklyn
PEASE, David	Burnie
SIMPSON, Giovanna	Havenview

Burnie City Council - 2022 Councillor election

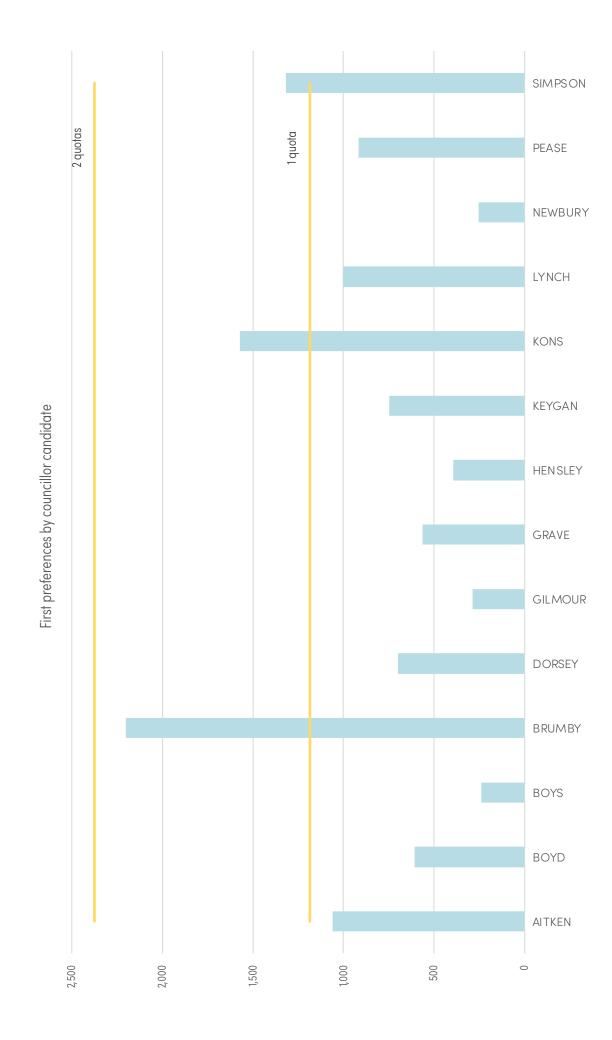
Polling closed: 2pm Tuesday 25 October 2022 Returning officer: Mike Leyden Number to be elected: 9

	Candidates										
Count	AITKEN	BOYD	BOYS	BRUMBY	DORSEY	GILMOUR	GRAVE	HENSLEY	KEYGAN	KONS	
1	1,061.00	608.00	240.00	2,201.00	699.00	286.00	565.00	395.00	749.00	1,573.00	
2	65.41	79.24	26.25	-1,014.00	49.29	29.48	57.58	18.42	239.56		
	1,126.41	687.24	266.25	1,187.00	748.29	315.48	622.58	413.42	988.56	1,573.00	
3	27.72	86.62	13.25		68.70	19.63	34.35	12.26	45.64	-386.00	
	1,154.13	773.86	279.50	1,187.00	816.99	335.11	656.93	425.68	1,034.20	1,187.00	
4	14.61	14.61	5.76		16.20	4.37	11.43	7.75	31.20		
	1,168.74	788.47	285.26	1,187.00	833.19	339.48	668.36	433.43	1,065.40	1,187.00	
5	4.41	11.47	4.32		5.56	9.62	6.88	1.76	18.18		
	1,173.15	799.94	289.58	1,187.00	838.75	349.10	675.24	435.19	1,083.58	1,187.00	
6	0.03	0.04	0.02		0.04	0.01	0.04	0.01	0.06		
	1,173.18	799.98	289.60	1,187.00	838.79	349.11	675.28	435.20	1,083.64	1,187.00	
7	27.00	14.00	20.00		17.00	33.00	35.00	8.00	101.00		
	1,200.18	813.98	309.60	1,187.00	855.79	382.11	710.28	443.20	1,184.64	1,187.00	
8		4.60	0.46		1.84	0.92	2.30	0.46	12.43		
9 to 12	1,200.18	818.58 1.37	310.06 1.53	1,187.00	857.63 1.49	383.03 1.39	712.58 1.30	443.66 1.06	1,197.07	1,187.00	
91012	1,200.18	819.95	311.59	1,187.00	859.12	384.42	713.88	444.72	1,197.07	1,187.00	
13	-13.18	0.48	5.36		0.00	1.46	3.90	0.97			
	1,187.00	820.43	316.95	1,187.00	859.12	385.88	717.78	445.69	1,197.07	1,187.00	
14		2.23	1.11		0.37	2.61	2.61	0.00	-10.07		
	1,187.00	822.66	318.06	1,187.00	859.49	388.49	720.39	445.69	1,187.00	1,187.00	
15 to 22		60.59	-318.06		61.02	62.19	83.70	38.54			
	1,187.00	883.25	0.00	1,187.00	920.51	450.68	804.09	484.23	1,187.00	1,187.00	
23 to 30		84.80			97.25	-450.68	168.40	68.06			
	1,187.00	968.05		1,187.00	1,017.76	0.00	972.49	552.29	1,187.00	1,187.00	
31 to 34		93.67			173.22		215.27	-539.65			
	1,187.00	1,061.72		1,187.00	1,190.98		1,187.76	12.64	1,187.00	1,187.00	

Electors enrolled:	15,124	Declarations admitted:	12,421	Informal ballot papers:	359
Declarations returned:	12,589	Rejection rate:	1.33%	Informality rate:	2.94%
Response rate:	83.24%	Ballot paper adjustment:	195	Formal ballot papers:	11,867
Declarations rejected:	168	Total ballot papers:	12,226	Quota =	1,187

					es (cont.)	Candidat	
Remark	Total Votes	Loss (Gain) by Fraction	Votes Exhausted	SIMPSON	PEASE	NEWBURY	LYNCH
BRUMBY elected KONS elected 2 SIMPSON elected	11,867.00	0.00	0.00	1,318.00	917.00	255.00	1,000.00
BRUMBY's surplus distribute		0.07	0.00		334.00	23.03	91.67
PEASE elected	11,867.00	0.07	0.00	1,318.00	1,251.00	278.03	1,091.67
KONS' surplus distribute		0.05	0.00			4.41	73.37
	11,867.00	0.12	0.00	1,318.00	1,251.00	282.44	1,165.04
SIMPSON's surplus distribute		0.03	0.00	-131.00		2.78	22.26
LYNCH elected	11,867.00	0.15	0.00	1,187.00	1,251.00	285.22	1,187.30
PEASE's surplus distribute		0.04	0.44		-64.00	1.32	
	11,867.00	0.19	0.44	1,187.00	1,187.00	286.54	1,187.30
LYNCH's surplus distribute		0.05	0.00			0.00	-0.30
	11,867.00	0.24	0.44	1,187.00	1,187.00	286.54	1,187.00
NEWBURY part exclude		0.00	0.00			-255.00	
AITKEN elected	11,867.00	0.24	0.44	1,187.00	1,187.00	31.54	1,187.00
NEWBURY part exclude		0.02	0.00			-23.03	
KEYGAN elected	11,867.00	0.26	0.44	1,187.00	1,187.00	8.51	1,187.00
NEWBURY exclude	44 007 00	0.10	0.27	4 407 00	4 407 00	-8.51	4 407 00
	11,867.00	0.36	0.71	1,187.00	1,187.00	0.00	1,187.00
AITKEN's surplus distribute	44 007 00	0.04	0.97	4 407 00	4 4 0 7 0 0		4 407 00
	11,867.00	0.40	1.68	1,187.00	1,187.00		1,187.00
KEYGAN's surplus distribute		0.03	1.11				
	11,867.00	0.43	2.79	1,187.00	1,187.00		1,187.00
BOYS exclude		0.11	11.91				
	11,867.00	0.54	14.70	1,187.00	1,187.00		1,187.00
GILMOUR exclude		0.08	32.09				
	11,867.00	0.62	46.79	1,187.00	1,187.00		1,187.00
HENSLEY part exclude		0.02	57.47				
DORSEY elected & GRAVE elected	11,867.00	0.64	104.26	1,187.00	1,187.00		1,187.00

Burnie City Council - Councillor election - first preferences

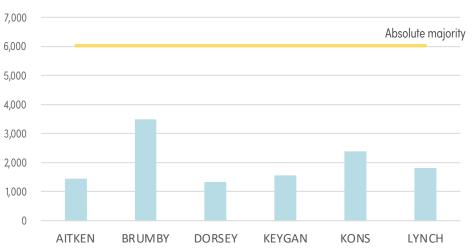


Burnie City Council - Mayor election

Polling closed: 2pm Tuesday 25 October 2022 Returning officer: Mike Leyden

Electors enrolled:	15,124	Ballot paper adjustment:	32
Declarations returned:	12,589	Total ballot papers:	12,389
Response rate:	83.24%	Informal ballot papers:	340
Declarations rejected:	168	Informality rate:	2.74%
Declarations admitted:	12,421	Formal ballot papers:	12,049

	_	Candidates									
		AITKEN Trent	BRUMBY Teeny	DORSEY Ken	KEYGAN Amina	KONS Steven	LYNCH Chris	Exhausted votes	Formal votes	Absolute majority	Remarks
Count 1	First preferences	1,449	3,488	1,340	1,569	2,390	1,813		12,049	6,025	DORSEY
Count 2	Votes transferred	220	286	-1,340	187	241	301	105			excluded
	Total votes	1,669	3,774	0	1,756	2,631	2,114	105	12,049	5,973	AITKEN
Count 3	Votes transferred	es transferred -1,669 447 310 206 536 170	170			excluded					
	Total votes	0	4,221		2,066	2,837	2,650	275	12,049	5,888	KEYGAN
Count 4	Votes transferred		1,032		-2,066	271	631	132			excluded
	Total votes		5,253		0	3,108	3,281	407	12,049	5,822	KONS
Count 5	Votes transferred		1,208			-3,108	1,521	379			excluded
	Total votes		6,461			0	4,802	786	12,049	5,632	BRUMBY elected
	Percentage		57.36%				42.64%				



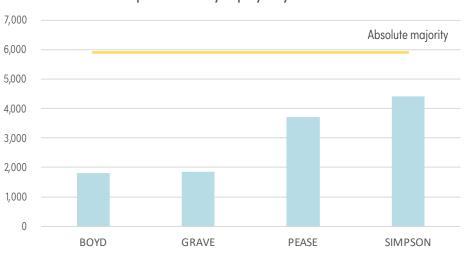
First preferences by mayor candidate

Burnie City Council – Deputy Mayor election

Polling closed: 2pm Tuesday 25 October 2022 Returning officer: Mike Leyden

Electors enrolled:	15,124	Ballot paper adjustment:	38
Declarations returned:	12,589	Total ballot papers:	12,383
Response rate:	83.24%	Informal ballot papers:	575
Declarations rejected:	168	Informality rate:	4.64%
Declarations admitted:	12,421	Formal ballot papers:	11,808

	_	Candidates							
		BOYD Alvwyn	GRAVE Justin	PEASE David	SIMPSON Giovanna	Exhausted votes	Formal votes	Absolute majority	Remarks
Count 1	First preferences	1,816	1,861	3,708	4,423		11,808	5,905	BOYD
Count 2	Votes transferred	-1,816	375	664	627	150			excluded
	Total votes	0	2,236	4,372	5,050	150	11,808	5,830	GRAVE
Count 3	Votes transferred		-2,236	994	1,029	213			excluded
	Total votes		0	5,366	6,079	363	11,808	5,723	SIMPSON elected
	Percentage			46.89%	53.11%				



First preferences by deputy mayor candidate